
# KANSAS CITY CONVENTION CENTER

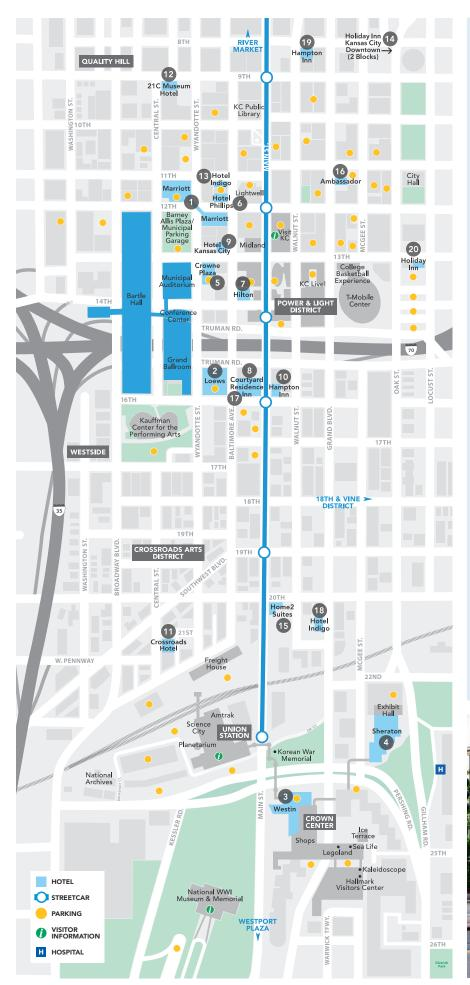


# MEET ONCE, FRIENDS FOR LIFE.

With a creative energy all its own, Kansas City is anything but business as usual. It's a convention destination where friendly people, affordable prices and a central location are a given. Where creativity can be found around every corner. A place with a spirited personality and a genuine heart that's a breath of fresh air. We'd like you to meet Kansas City. To friends, it's just KC.



"All the makings of an ideal urban destination." – AFAR



### **CONVENTION CENTER COMPLEX**

- Bartle Hall
- Municipal Auditorium/Music Hall
- Conference Center
- Grand Ballroom
- Barney Allis Plaza/Municipal Parking Garage

### HOTELS

- 1) Marriott Downtown 970 Rooms
- 2) Loews Kansas City Hotel 800 Rooms
- 3) Westin Crown Center 724 Rooms
- 4) Sheraton Crown Center 720 Rooms
- 5) Crowne Plaza 385 Rooms
- 6) Hotel Phillips 216 Rooms
- 7) Hilton President 213 Rooms
- 8) Courtyard Downtown 153 Rooms
- 9) Hotel Kansas City 144 Rooms
- 10) Hampton Inn Crossroads 132 Rooms
- 11) Crossroads Hotel 131 Rooms
- 12) 21c Museum Hotel 120 Rooms
- 13) Hotel Indigo Downtown 118 Rooms
- 14) Holiday Inn Kansas City Downtown 115 Rooms
- 15) Hilton Home2 Suites 115 Rooms
- 16) Ambassador Hotel 113 Rooms
- 17) Residence Inn Downtown 108 Rooms
- 18) Hotel Indigo Crossroads 81 Rooms
- 19) Hampton Inn Downtown 74 Rooms
- 20) Holiday Inn Express 73 Rooms

#### **DINING & ENTERTAINMENT**

- River Market
- Kansas City Power & Light District
- T-Mobile Center
- Kauffman Center for the Performing Arts
- Crossroads Arts District
- Westside
- 18th & Vine Historic Jazz District
- Union Station/Science City
- Crown Center Shops & Restaurants
- National WWI Museum and Memorial

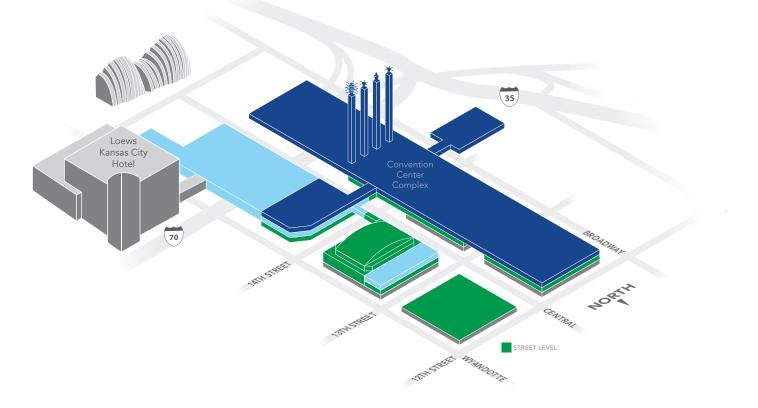


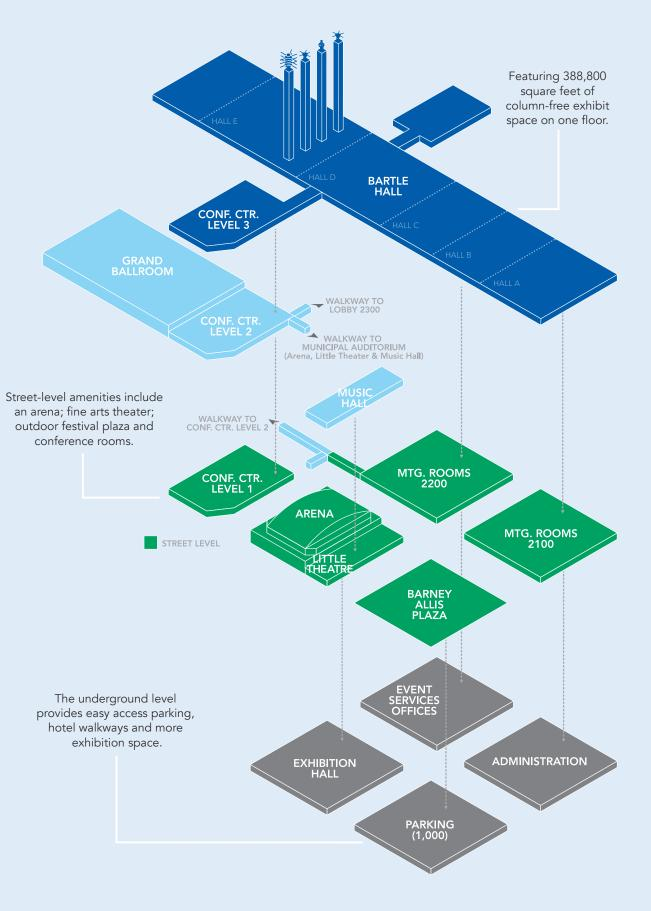
## KANSAS CITY CONVENTION CENTER

Encompassing more than **800,000 square feet**, the Kansas City Convention & Entertainment Facilities can serve all your meeting needs under one roof. The eight-square-block convention and special event facility can accommodate **388,800 square feet** of column-free exhibit space on one floor; 48 state-of-the-art meeting rooms; a 2,400-seat fine arts theater; an arena that seats more than 10,700 people and a unique outdoor festival plaza.

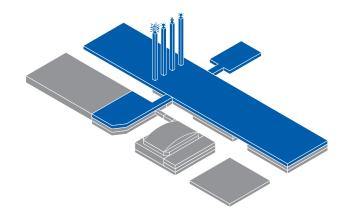
And not only is it all in one location, the complex is connected to major downtown hotels and parking by skywalks and underground walkways. One of America's largest green ballrooms—the 46,484-square-foot Grand Ballroom—is certified LEED silver, boasting waterless plumbing, energy-efficient heating & cooling and one of the most sophisticated lighting systems in the world. That's enough to make other cities turn green with envy.







## **BARTLE HALL LEVEL 3**



Boasting **388,800 square feet** of column-free exhibit space on one floor, Bartle Hall truly stands in a category by itself. Bartle Hall connects with major downtown hotels; 1,000 underground parking spaces; Municipal Auditorium and the Conference Center via skywalks and underground walkways. With three truck docks and 22 tractor trailer bays, Bartle Hall reflects its carefully designed versatility and accessibility for both the public and exhibitors.







# An exhibition hall the size of eight football fields

## **EXHIBIT HALL**

- □ The hall's 388,800 square feet of contiguous, column-free space allows for more than 2,000 10-by-10 foot booths.
- □ Four sound-resistant, movable walls can divide the Exhibit Hall into as many as five separate rooms.
- Utility floor ports on 30-foot centers include electrical, telephone and high speed Internet service. Some also include water, gas, air and drains.
- □ Amenities include high-blower air conditioning, LED lighting with 100 foot-candles and an electronic public address system.

□ 300 lb./sq.ft. live floor load.

NOTES:



## LOADING DOCKS

- North 5 bays
- South 12 bays • West - 5 bays

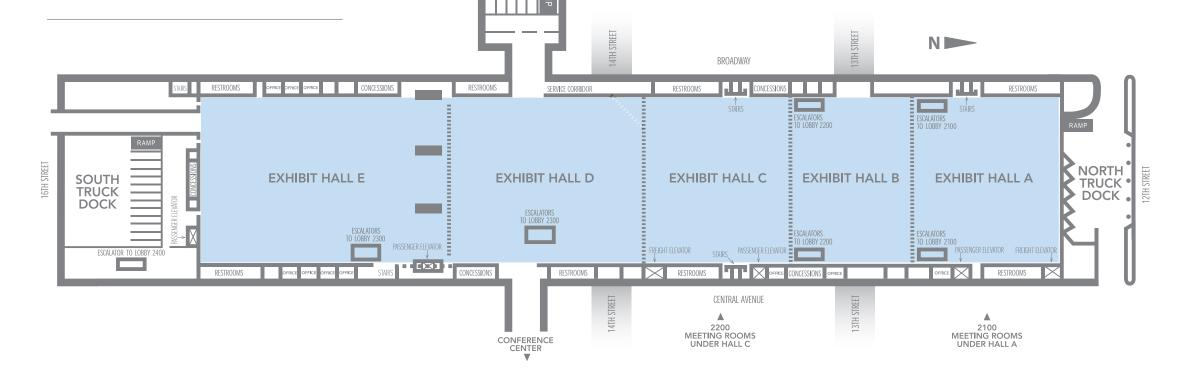
## DRIVE THROUGH DOORS

- North 3-29' W x 17'8" H • South - 2-26' W x 17'8" H
- West 1-15' 6" W x 17'8" H



#### SQ. FEET Hall A 68,850 Hall B\* 48,600 Hall C\* 76,950 Halls A & B 117,450 Halls A, B & C 194,400 Halls D 93, 420 Halls E 100,980 Halls D & E 194,400 Halls A, B, C, D 287,820 Halls A, B, C, D & E 388,800 Lobby 2400 Not Shown 14,500

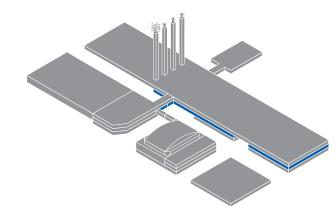
HALL NAME



	HALL I	DIMENSIC	INS	HALL CAPACITIES			
т	WIDTH	LENGTH	CEILING HEIGHT	THEATER	BANQUET	10x10 BOOTHS	
50	270'	255'	33'	6,000	4,000	329	
0	270'	180'	33'	4,000	3,000	265	
50	270'	285'	33'	7,300	4,200	366	
50	270'	435'	33'	12,000	8,150	594	
0	270'	720'	33'	19,300	12,350	960	
20	270'	346'	42'	9,600	5,400	448	
80	270'	374'	42'	10,000	5,700	483	
0	270'	720'	42'	19,620	11,100	931	
20	270'	1,066'	33'/42'	28,000	16,250	1,520	
0	270'	1,440'	33'/42'	38,000	22,000	2,066	
0							

\*Halls B & C must be used with Hall A or D for access. Measurements are to the nearest foot.

## **BARTLE HALL LEVEL 2**



## 

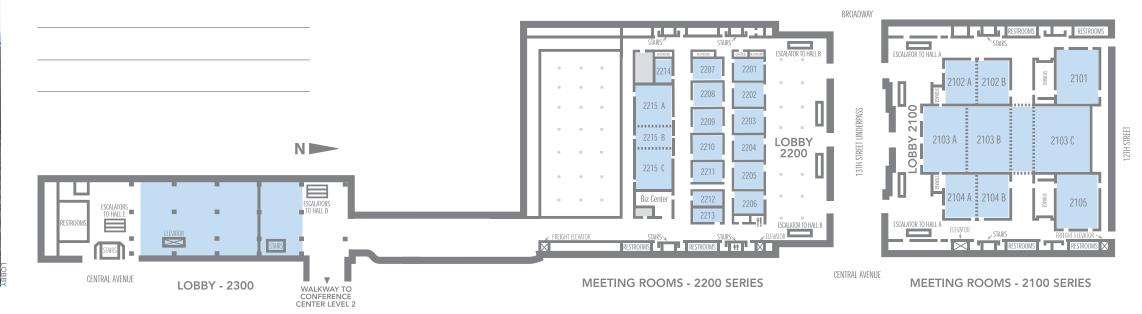
## MEETING ROOMS 2100 & 2200

- □ 26 meeting rooms encompass more than 62,000 square feet and accommodate more than 6,000 people.
- □ All rooms are equipped with individual sound systems, high-speed wireless Internet access, simultaneous taping, carpeting and a programmable lighting system that allows for individual control over each light unit.
- □ Specially-designed board and conference rooms offer built-in credenzas and data-powered A/V equipment.
- □ Ballroom 2103 features 18,096 square feet; 17-foot ceilings and is divisible into three breakout rooms.
- □ Ballroom 2103 comfortably seats 1,800 for general sessions and 1,250 for banquets.
- □ Three separate lobbies provide more than 53,500 square feet of versatile registration and pre-function space featuring a state-of-the-art projection system.
- □ Multiple banks of escalators, passenger and freight elevators provide easy access to all levels of the facility.


NOTES:

ROOM NAME	ROOM DIMENSIONS			ROOM CAPACITIES			
	SQ. FEET	WIDTH	LENGTH	CEILING	THEATER	CLASSROOM	BANQUET
2101	4,104	57′	72′	15′5″	420	220	300
2102 А,В	5,016	88′	57′	15'5"	500	270	360
2102 A	2,508	44′	57′	15′5″	250	135	180
2102 в	2,508	44′	57′	15'5"	250	135	180
BALLROOM 2103 A,B,C	18,096	87′	208′	17'10"	1,800	1,030	1,250
2103 А,В	10,266	87′	118′	17'10"	1,040	554	750
2103 A	5,133	87′	59′	17'10"	520	276	375
2103 в	5,133	87′	59'	17'10"	520	278	375
2103 с	5,133	87′	59'	17'10"	520	276	375
2104 А,В	5,016	88′	57′	15'5"	500	270	360
2104 A	2,508	44′	57′	15′5″	250	135	180
2104 в	2,508	44′	57′	15'5"	250	135	180
2105	4,104	57′	72′	15'5"	420	220	300
LOBBY 2100 Services Hall A	8,340						
2201	1,344	28′	48′	10′	132	96	80
2202	1,344	28′	48′	15'7"	132	96	80
2203	1,344	28′	48′	15′7″	132	96	80
2204	1,344	28′	48′	15′7″	132	96	80
2205	1,344	28′	48′	15'7"	132	96	80
2206	1,344	28′	48′	15′7″	132	96	80
2207	1,344	28′	48′	10′	132	96	80
2208	1,344	28′	48′	15'7"	132	96	80
2209	1,344	28′	48′	15′7″	132	96	80
2210	1,344	28′	48′	15′7″	132	96	80
2211	1,344	28′	48′	15'7"	132	96	80
2212 Boardroom	588	21′	28′	9′10″	NA	NA	14
2213 Boardroom	588	21′	28′	9′10″	NA	NA	14
2214	1,344	28′	49′	15'7"	132	96	80
2215 а,в,с	8,176	56′	146′	16'5"	820	430	580
2215 A	3,248	56′	58′	16′5″	320	170	230
2215 в	1,624	56′	29′	16'5"	160	85	116
2215 с	3,248	56′	58′	16'5"	320	170	230
LOBBY 2200 Services Hall B	22,500						
LOBBY 2300 Services Hall D&E	23,000						

Measurements are to the nearest foot



With more than **62,000 square feet** of meeting space divided among 26 rooms, Bartle Hall Level 2 offers you the convenience and versatility that today's meetings demand. The space recently completed a total remodel to add state-of-the-art amenities and high-end finishes to complement any event. Choose from a wide variety of room sizes, each featuring high-speed wireless Internet access and professional sound and lighting systems. Each room is designed to give you maximum set-up flexibility, as well as easy accessibility for attendees.

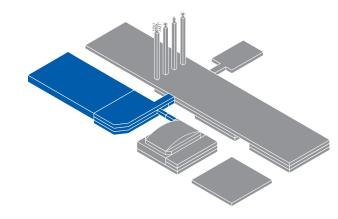






10

## **CONFERENCE CENTER & GRAND BALLROOM**



The complex's 100+ WiFi access points ensure you are always connected.

## **CONFERENCE CENTER**

□ More than 56,000 total square feet on three levels, seating up to 6,000.

The versatile Conference Center complements your function and meeting space options when holding a meeting at the Exhibit Hall or serves as the perfect stand-alone facility for smaller conferences, meetings and special events. The architectural elements of the Conference Center provide a visual link between Bartle Hall and the beautiful Art Deco style of Kansas City's historic Municipal Auditorium. The 40,500-square-foot Grand Ballroom is expandable to 46,484 square feet for events up to 4,000 people. Its unique interior design celebrates the city's fountains and features a controllable natural lighting system and a glass wall offering dramatic views to the south.

C 🗖

2501D

LOEWS KANSAS CIT

2501C

#### NOTES:

#### □ Space is divisible to up to 19 rooms featuring highspeed Internet connectivity, sound-proof dividing walls, state-of-the-art sound system, variable lighting, individual temperature controls and centralized taping capabilities.

- □ Features 34,760 square feet of elegant registration or pre-function space that is divisible for up to three offices or breakout rooms to support registration area.
- $\square$  Barrier free movement with conveniently located escalators, passenger and freight elevators.

## **GREAT HALL (3501)**

DOCK

KITCHEN

SERVICE HALLWAY

2501A

OFFICE

**GRAND BALLROOM** 

.

LOBBY 2500B

WYANDOTTE STREET

2501B

□ Features 23,910 square feet, 28-foot ceilings and is divisible into eight breakout rooms.

- Comfortably seats 2,250 for general session and 1,650 for banquets.
- $\square$  Connects via skywalks directly to the exhibit floor level of Bartle Hall and Municipal Auditorium.

ELEV

2502B

2502A

2504A

2504B

CONFERENCE CENTER LEVEL 2

OBB

2503B

2503A

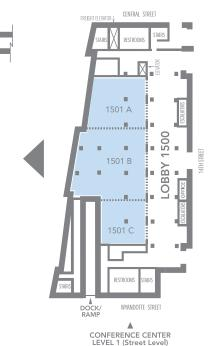
2505A

2505B



## **GRAND BALLROOM (2501)**

- □ One of the nation's largest eco-friendly ballrooms at 46,484 square feet.
- $\square$  Features dramatic views to the south of the Performing Arts Center via a 38-foot-high glass wall.
- $\Box$  Divisible into three separate rooms that can be operated independently for greater meeting flexibility.
- □ Offers a unique, controllable day-lighting system to allow natural light in the space that changes as the sun moves
- Opens to an outdoor plaza at the southeast corner of the Convention Center complex.
- Connects to the existing Conference Center to accommodate additional breakout rooms.
- Connects to the new Loews hotel via enlosed walkway.



- 14'6"W x 12' L
- Freight Elevator Interior 8'2"W x 12'9"L x 10'H
- Freight Elevator Door 5'5"W x 8'H

#### BALLROOM DOCK (north)

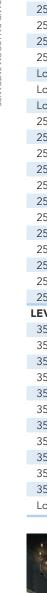
• Automatic Roll-up Dock Door - 10'W x 10'H

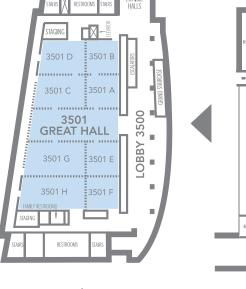
- Three Truck Bays
- One Single Passenger Door

### BALLROOM DOCK (south)

- Automatic Roll-up Dock Door - 14'1"W x 10'H
- Three Truck Bays
- One Double Passenger Door
- Drive Up Ramp into Facility

Note that square footage is based on shortest width in irregularly-shaped rooms. There are passenger doors in the portable walls on all floors. Measurements are to the nearest foot.



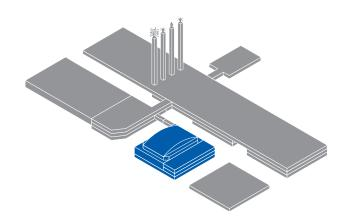




ROOM NAME	ROOM DIMENSIONS				ROOM CAPACITIES			
	SQ. FEET	WIDTH	LENGTH	CEILING	THEATER	CLASSROOM	BANQUET	
LEVEL 1								
1501 A,B,C columns	14,904	72′	207′	18′	1,708	1,049	1,140	
1501 A	3,752	67′	56′	18′	416	269	280	
1501 в	7,238	77'	94′	18′	980	580	520	
1501 с	3,192	57′	56′	18′	312	200	230	
Lobby 1500	13,083	49′	267′	18′				
LEVEL 2 - GRAND	LEVEL 2 - GRAND BALLROOM							
2501 a, b, c, d	46,484							
2501 а,в,с	40,595	270′	150′	36′	3,900	2,000	3,000	
2501 A	13,600	90′	150′	36′	1,300	700	900	
2501 в	13,565	90′	150'	36′	1,300	700	900	
2501 с	13,430	90'	150'	36′	1,300	700	900	
Lobby 2501 D	5,889	49′	119′	36′				
Lobby 2500 A	9,917	29′	291′	18′				
Lobby 2500 B	17,043	45′	320'	20′				
2502 А,В	5,063	61′	83′	18′	588	352	320	
2502 A	2,562	61′	42′	18′	270	154	140	
2502 в	2,562	61′	42′	18′	270	154	140	
2503 а,в	3,320	40'	83′	18′	400	226	230	
2503 A	1,932	46'	42′	18′	180	98	110	
2503 в	1,640	40'	41′	18′	144	84	90	
2504 д,в	3,843	61′	63′	18′	405	231	210	
2504 A	2,562	61′	42′	18′	270	154	140	
2504 в	1,281	61′	21′	18′	135	77	70	
2505 д,в	4,814	58′	83′	18′	615	373	370	
2505 A	2,436	58'	42′	18′	252	140	140	
2505 в	2,665	65′	41′	18′	288	168	160	
LEVEL 3 - GREAT HALL								
3501 a,b,c,d,e,f,g,h	23,910	96′	206′	28′	2,250	1,545	1,650	
3501 a,b,c,d	8,513	96′	83′	28′	950	510	580	
3501 е,ғ,д,н	10,042	116′	83′	28′	1,178	630	700	
3501 A	1,804	44'	41′	28′	162	98	80	
3501 в	1,848	44'	42′	28′	162	98	80	
3501 с	2,419	59'	41′	28′	252	154	140	
3501 D	2,184	52′	42′	28′	216	140	110	
3501 е	1,804	44'	41′	28′	162	98	80	
3501 F	1,848	44'	42′	28′	162	98	80	
3501 g	2,911	71′	41′	28′	324	196	140	
3501 н	3,234	77'	42′	28′	360	224	190	
Lobby 3500	11,760	42'	280′	28′				



## MUNICIPAL AUDITORIUM



Kansas City's Art Deco Municipal Auditorium complex includes three unique and versatile special event and banquet venues. The Arena seats **10,404**; the Music Hall, one of the nation's finest theaters, seats **2,403**; and the Little Theatre is perfect for more intimate events. Municipal Auditorium connects directly to Level 2 of the Conference Center, to the underground parking garage and downtown hotel walkway system.

"On the heels of \$9 billon worth of investment, Kansas City has a new story to tell."

–Prevue Meetings



- □ 46,000 square feet of additional space on two levels for exhibitors, catered functions or special events.
- □ The Hall has its own entrance lobby off 14th Street, is accessible to all parts of Municipal Auditorium and has direct access from the Barney Allis Garage.

## MUNICIPAL ARENA

- □ 7,312 permanent seats; 2,084 seats on risers plus capacity for 1,008 theater-style on main floor.
- Upholstered seating, two large video boards and a sports-lighting system.
- □ Public amenities include fully-lighted marquee; large box office; 3,600-square-foot foyer; coat check; multiple restrooms and concession stands.
- □ Heavy all-wooden floor.
- Ramps and elevators facilitate movement of freight throughout the building.

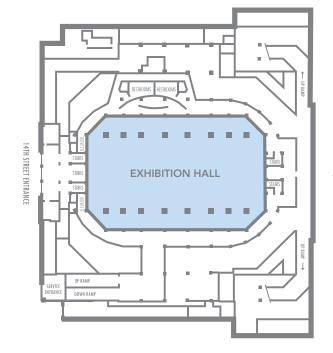
### LITTLE THEATRE (ARENA LEVEL)

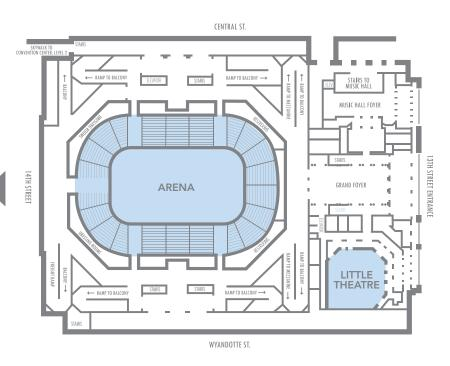
- Octagon shaped in a gleaming marble façade, the Little Theatre features an exterior promenade, balcony and a permanent stage area.
- □ With temporary theater seating for up to 400 people and banquet seating for 225, the Little Theatre is perfect for executive dinner parties and intimate special events.

## **MUSIC HALL**

- Opened in 1936, this unique Art Deco theater is the perfect facility for special convention presentations, general sessions or featured entertainment.
- □ A totally self-contained venue, the Music Hall has its own lighted marquee, box office, main entrance, coat check, restrooms and concessions.
- □ Total seating capacity is 2,403; with Orchestra seating for 1,207; Loge and Box seating for 278; and Balcony seating for 918.
- □ Features a spectacular 3,600-square-foot foyer and grand staircase.
- The Music Hall's Art Deco lighting fixtures are the inspiration for the Sky Stations atop Bartle Hall's four pylons.

NOTES:











## ROOM NAME

#### ARENA

### LITTLE THEATRE

Permanent Stage

Permanent Stage Freight Elevator


### EXHIBITION HAL

Mezzanine Level

13

2	RC	DOM DIN	<b>MENSION</b>	S	ROOM CAPACITIES			
	SQ. FEET	WIDTH	LENGTH	CEILING	THEATER	CLASSROOM	BANQUET	
	27,000	133′	204′	92′	10,404	904	1,008	
=	5,329	73′	73′	19′	564	175	225	
ge	_	10′	21′6″	12′	_	_	—	
	—	—		60′	2,403			
ge	_	80'	54"	46′	—	—	—	
r	_	8'6"	27′6″	8′11″		12,000 lbs.		
LL	28,000	114′	195′	23′	1,400	800	900	
el	18,000	38′	195′	10′	—	_	—	

Measurements are to the nearest foot. Capacities in Exhibition Hall represent area between columns.







For more information about planning a meeting in Kansas City, please call:

VISIT KC 1475 Walnut St., Ste. 202 Kansas City, MO 64106 816-691-3800 • 877-528-4748

# KANSAS CITY CONVENTION CENTER

For more information about the Kansas City Convention Center, please call:

Kansas City Convention and Entertainment Facilities 301 West 13th St., Suite 100 Kansas City, MO 64105 816-513-5000 • 800-821-7060

KCConvention.com

Cover photo: Grand Ballroom

